Hong Kong Exchanges and Clearing Limited and The Stock Exchange of Hong Kong Limited take no responsibility for the contents of this announcement, make no representation as to its accuracy or completeness and expressly disclaim any liability whatsoever for any loss howsoever arising from or in reliance upon the whole or any part of the contents of this announcement.

(A joint stock limited company incorporated in the People's Republic of China with limited liability)

(Stock Code: 3606)

( )

# **Contents**

, -01

. % - - , 1. %

. %

0 0,

**Definitions of common terms** 

,

( 1

, ,

, 1,000, 10,000 1 , 1,000 , 10,000 , 100 ,

,

1, 01

福耀玻璃工業集團股份有限公司 福耀玻璃

#### Secretary to the Board of Directors Representative of Securities Affairs

0 01

// .
00 0 .
1 0 , , , 00 , ,

Information on the Company's shares
Stock exchange on
which shares are listed Stock abbreviation

Class of shares which shares are listed Stock abbreviation Stock code

00 0

0

11 ,

## (I) Principal accounting data

Principal accounting data

000 2019 01 01 0, , 21,103,878 1 , 1 , 0 2,897,868 ,11 , ,1 , 1 ,0 0, 2,802,907 4,700,911 -1 .1 , , , 0 -1 . , , 1 At the end of 2019 01 01 (%) 0, 0 , 0 1 ,01 ,1 1 21,382,603 38,838,517 , 0 , 1 1, 1 ,

## (II) Principal financial indicators

			1	
Principal financial indicators	2019	01	(%)	01
( / )	1.16 1.16	1. 1.	 	1. 1.
(%)	13.55	0.		1.

(I) Differences in net profit and net assets attributable to shareholders of the Company in the financial statements prepared under the International Financial Reporting Standards and those under the China Accounting Standards for Business Enterprises

000

#### Net assets attributable to the shareholders of the Company

Net p	profit	the Co	mpany
For the Reporting Period		At the end of the Reporting Period	
2,898,433	,1 0,	21,370,366	0,1 0, 0
-565	<u>-</u>	12,237	1,0
2,897,868	,11 ,	21,382,603	0, 0 , 0

# (II) Explanation on the differences under domestic and overseas accounting standards

1 , 00 . ,

, , ( / ) , ,

. 01

000

	First Quarter(From January to March)	Second Quarter(From April to June)	Third Quarter(From July to September)	Fourth Quarter(From October to December)
	, ,	1 1	, , 1	, 0, 0
	0 , 1	,	0, 10	1,
, -	1,	,01	, 1	,
	0, 0	1, ,	1, ,	1, 0,

1. .



#### Name of items

Closing balance

, 0
, 1
, 1
, 3,795,000
, 0, 11
, 0, 11
, 01,
, 01,, 0
, 01,, 0
, 01,, 0

-1 , 0 -11, , 0 - , , 1 - , ,011 - , ,000 - , 1 ,000 ,0 , , ,0 ,

#### (I) Principal business and business model

Business Revenue Percentage

Revenue Percentage
(%)

18,957,337 89.83
3,644,798 17.27
1,903,485 9.02
-3,401,742 -16.12

21,103,878 100.00

000

### (II) Industry Overview

100 0 , 0

0

# (I) Review on the business of the Company

## (II) Development, performance or status of the business of the Company

.

	Yea	r ended December 31	
Financial indicators	2019	01	01
(1)	4.35% -29.44%	.0 % 0. %	1.0%
() () () () () () (10)	36.51% 17.36% 13.73% 13.55% 7.46% 44.95% 74	1. %  . %  0. 0%  0. %  11. 0%  1. %	1. % 0. % 1 . % 1 . % 0.0 %
(1) = ( = ( ÷ = ( +	÷ ; ) × 100%, ( ) ) × 100%, ( )	1) × 100% 1) × 100%, () ÷ )× 100%, () = (	= (
) × 100% ( )	÷ = (	<u> -</u>	

## (I) Industry landscape and development trend

1. , '

' ( ),

# (II) Development strategy of the Company

- ( ) . , , ,

- ( )

(1)

( )

( )

( )

( )

( ) , , .

( )

( )

# (III) Business plan

00,

0 0

00,
00,
1, 1, 1, 000, , , 0, 1, 1
.

## (IV) Potential risks

. . ( )0. ()0. ( )0. ( ) . ()0. ( )0. ( )0. ( )0. ( )0. ( ) . ()0. ( ) . (

,

20 A. ... 2019

(1)

( )

( )

( )

5. Find the second of the seco

(1)

.( )



7. C = 7. K = 1.7

•

22 A. J. 2019

-, , ,

•

1, 01 .

·

01 . 10 ( ) , 0 , 1 , 1, 01 01 , 1, 1, ,1 .

01 , 1, 1, ,1 . . . .

01

1, 0 0.

, , , , , ( ), , ( ),

#### **Holders of A shares**

```
01 101)(《財政部、國家稅務總局、中國證監會關於上市公司股息紅利差別化個人所得稅政策有關問
題的通知》(財稅 01 101號)).
                                                     ),
                ), 0%
                                    ( ),
                        10%
( 00 . ) (《國家稅務總局關於中國居民企業向 支付股息、紅利、利息代扣代繳企業所得稅有關問題的通知》(國稅函 00 號)).
                               10%
  00 .)(《非居民企業所得稅源泉扣繳管理暫行辦法》(國稅發 00 號))
                               00 . )(《國家稅務總局關於非居民企業取得
股等股票股息徵收企業所得稅問題的批覆》(國稅函 00 號)).
 1)(《財政部、國家稅務總局、中國證監會關於滬港股票市場交易互聯互通機制試點有關稅收政策的通知》(財稅
01 1號)),
  10%,
```

```
1 )(《財政部、國家稅務總局、中國證監會關於深港股票市場交易互聯互通機制試點有關稅收政策的通
知》(財稅 01 1 號)),
                                         10%
                               ).
                10%,
Holders of H shares
      ( 1 00)(《關於個人所得稅若干政策問題的通知》(財稅字 1 00號))
                                           1,1,
                            1, 01
                                 00 . )(《國家稅務總局關於中國居民
企業向境外 股非居民企業股東派發股息代扣代繳企業所得稅有關問題的通知》(國稅函 00 號)),
                                   00
                                  10%.
                                   ( ).
               ( )
( 01 1)(《財政部、國家稅務總局、中國證監會關於滬港股票市場交易互聯互通機制試點有關稅收政策的通知》(財稅 01 1號)), -
0%
```

( 01 .1 )(《財政部、國家稅務總局、中國證監會關於深港股票市場交易互聯互通機制試點有關稅收政策的通知》(財稅 01 1 號)), - 0%

1 . 01

.0

,

. 01 ,

# (I) Employees

## (II) Customers

# (III) Suppliers



Fig. 1, Co., . 29

0,000, 0 0.

01

1 , 01 ,

. 1. ., - , , , , .

1. ,

1, 01

( )

- , 10,000

, ,000

( ) . %, . %

# (I) Analysis of principal business

1. And the representation of the result of t

000

Items

For the Reporting Period		
		(%)
21,103,878 13,399,311	0, , 11, ,	1 .
1,481,567 2,194,223 148,259	1, , 1 ,0 1, 1 1 0,1	0.
4,700,911	, 1, 0	-1 .
-2,699,293	- , 1, 1	1
-115,537	- ,0 0,00	
813,130	,	0

#### Changes in income statement and explanations thereof:

-5,932

332,956

For the Reporting Items Period

**7,875** 1,00 , 0 -1,001, - .

1. 1 ,000,000

000

,000,000, 000,000,

,000,000

,1 - , - 1.0

#### Changes in cash flow statement and explanations thereof:

Items

For the Reporting Period		l	1	
-	, 0	- , 0	(%) -100.00	
189,127	10 , 0	,	0.	
1,881,463	, , 10	-1,00 ,		
				1,00 ,000,000
-	1 ,0	-1 ,0	-100.00	-
				, (福建三峰 汽車服務有限公司), - ,

Principal business by product

Product	Revenue	Cost of sales	Gross profit margin	Change in revenue as compared with last year (%)	Change in cost of sales as compared with last year	in gross profit margin as compared with last year (%)
	1,,	1 , 0,		0	-0.0	1.
	, ,	, 1,		1 .1		.1
	1, 0 ,	1, ,				
	- , 01,	- , 01,				
	1,10 ,	1 , , 11	. 1		1.	.01

#### Principal business by region

Change

Region	Revenue	Cost of sales	Gross profit margin (%)	Change in revenue as compared with last year (%)	Change in cost of sales as compared with last year (%)	in gross profit margin as compared with last year (%)
	10, 0 ,	, 1,	1.		1	
	10, , 0	,0 ,	1.			.0
	1,10 ,	1 , , 11	. 1		1.	.01

Principal products	Unit	Production volume	Sales volume	Inventory	in production volume as compared with last year	in sales volume as compared with last year (%)	Change in inventory as compared with last year (%)
		10 .	10 .0	10.			1.1
	0'000	1.	1 .	. 0		.0	-1 . 1

(3) C. € 15 ph >

**Product** 

000

11	^^	m	M
יוע	υL	ıu	ы
	or	oroc	orodu

Amount for the period accounting for total costs for the period (%) 7,815,401 62.32 833,841 6.65 2,061,493 16.44 1,829,921 14.59 809,974 33.45 795,809 32.86 195,899 619,891 8.09 25.60

	(%)	(%)
, 1 ,	.1	-1. 1
,	.1	
,01 ,	1 .0	
, 1 ,1	1.	
1		
0, 1	1.	0.
1 ,		1.
1,		0.

, and the second second

> , , , 00, 1 . % - , 0%

1,0 , ,00, 1.0% , - - . 3. E ...

( & )

 &
 1,10

 &
 0

 &
 1,10

 &
 (%)

 &
 ,

 &
 ,

 &
 ,

 &
 ,

 &
 ,

 &
 ,

 &
 ,

 &
 ,

 &
 ,

 &
 ,

 &
 ,

 &
 ,

 &
 ,

 &
 ,

 &
 ,

 &
 ,

 &
 ,

 &
 ,

 &
 ,

 &
 ,

 &
 ,

 &
 ,

 &
 ,

 &
 ,

 &
 ,

 &
 ,

 &
 ,

 &
 ,

 &
 ,

 &
 ,

 &
 ,

 &
 ,

 &
 ,

 &
 ,

000

0

.

Amount Amount for the Reporting for the corresponding Period period last year

 Period
 period last year

 , 00, 11
 , 1, 0

 - , , - - , 1, 1

 -11 , - 11 , - ,0 0,00

 /( )
 1, ,0 1

(1)
, 01
, 11, 0
, 1, 0

( . ( . ( ) - 1 0. ) 1 . ( ) 0 . . 1 ( ) 1 . 1

8. C<sub>K</sub> 7<sub>K</sub> 72.

.

.

-

*(%)* 

10. C. 2 - KK (\*\*

1 . %, 0. %

'000

 December 31, 2019
 1, 01

 10,718,806
 , 00, 01

 657,265
 , 76,095

 -8,352,669
 - , , , 

 3,099,497
 , 0 , 

 21,381,318
 0, 0 , 

 24,480,815
 , , 1

 12.66%
 .1 %

.

### (II) Analysis on assets and liabilities

1. A . K 7.72

The percentage of closing

Items

. .

Closing

balance to

balance the total assets

- - 1 . ( ) 0.0 0.0 1 1.1 .1

000

- .1 -1. ( .1 -1 .01 .1 . -10 1.10

Items

The percentage of closing balance to the total assets (%)

180,000 0.46

100,000 0.40

860,894 2.22

784,418 2.02

(%)

0.00 1, . 1

ч .

1.1 1.0

. 100.00

01 ,

( 01 ,

Items

The percentage of closing Closing balance to balance the total assets 571,282 1.47 85,983 0.22 72,491 0.19 0.01 3,604 9,525,806 24.53 673,449 1.73

(%) (%) 100.00 100.00 100.00 100.00 0. .1 ,1 , -100.00 ,11

#### (III) Analysis on industry operating information





#### (IV) Analysis on investments

```
. (福耀汽車鋁件(福建)有限公司)
                 1, 01
                                                 100%
                        ., (福建福耀汽車飾件有限公司),
                                                 1 , 01 ,
                                     ., .
100%
                            (江蘇三鋒汽車飾件有限公司)(
                         (江蘇福耀汽車飾件有限公司),
                   (福建三鋒投資有限公司)
                   1 , 01
 )
                     ( . . )
 1 , 01 ,
. (福耀科技發展(蘇州)有限公司)
                                                   100%
       ( ) ., .
                             (1)
%
                       01
                                              1 , ,000, ( )
                                                100%
       , ,000,() ( )
                              10
(1)
                               100%
                                                 ., .(福
    建福耀汽車飾件有限公司),
```

Name of items		Closing balance		
	, 0 , , 1	85,110	-1 , 0 - , , 1	-11, , 0 - , ,011
-	, 0, 11	-3,795,000 860,894,383	- , ,000 ,0 ,	- , 1 ,000 ,0 ,
	1, 01,		-1, 01,	, 1 ,0
		784,417,775	, 1 ,	-10, 1, 1
	1, ,	1,641,602,268	1, 0 , , 0	, , 1

#### (V) Material disposal of assets and equities

0, 01 .

01 , , 01 , % 0, 0 0. % ,0 , 00 , , 00 1 , , 00. 01 . % , 01 , ( ) , 01 , 01 , , 01 % ( ) , 01 .

( // . . )

### (VI) Analysis of principal controlled and investee companies.

			0	'000		(		)
The Company	Business Nature	Major products or services	Registered capital	Total assets	Net assets	Operating revenue	Operating profit	Net profit
.,			, 1 .	, . 0	1 , .	,0 .	0, 1 .1	, 0.1
(	)		,0 , 00	1 .	1 ,0 .1	1 .	,0 1.	1,
	9		,000,000	, . 1	11 ,0 .	1,1.	, .10	, .
., (天津泓德洋 璃有限公司)	有車玻	, ,	0,000	1 , .10	, .0	1 , .	, 1 .1	0, 11.
. (本溪福耀浮法玻	·, g璃有限		0,000	1 ,0 .	1	1, .	,1 .	0,01 . 0
公司) ·			0,000,000	,111.11	1 .	0, .	1 , .0	, 0 .

. 100% (福耀伊利諾伊有限公司) , (福耀美國 資產公司).

.

1.

(I) Formulation, implementation and adjustment of cash dividend distribution policies

(II) Plan or proposal for distribution of dividend on ordinary shares or for conversion of capital reserve into share capital of the Company for the last three years (including the Reporting Period)

					000	
Dividend Year	Bonus share for every 10 shares	Dividend for every 10 shares	Conversion into share capital for every 10 shares	Amount of cash dividends	Annual profit attributable to owners of the Company in the consolidated statements for the dividend year	Percentage of annual profit attributable to owners of the Company in the consolidated statements
	( ) (	)( )	( )	( )		(%)
01 01	0	11. 0	0	1, 1, , , 10	, , ,11 ,	0.0
01	0	. 0	0	1, 1,	,1 , 1	

(I) Undertakings of the of de facto controller of the Company, shareholders, related parties, acquirer and the Company during or subsisting to the Reporting Period

Nature of the undertaking Undertaking

**Undertaking** 

(I) Analysis and explanation on the reasons and impacts of changes in accounting policies and accounting estimates of the Company

0,000

#### **Current appointment**

( ) 1 10

Name Remuneration

, 01 , , 00

( ),

Consolidated

01

in 2019

#### (I) Non-exempt continuing connected transactions disclosed in accordance with the requirements of the Hong Kong Listing Rules

) ., . (

(1) , 01 , , 01 , , 0 . , 1 . 0 1, 01

, 01

1, 01 ,

**Nature of the transaction:** 

on transaction transaction amount amount in 2019

Annual caps

0

1, , 01

1, 01 ,

**Nature of the transaction** 

1.

( ),

1, 0 1.

() ,()

Annual caps Consolidated on transaction transaction amount in 2019 amount in 2019

,000,000 , 0 ,100

( ) , ( )

01

# (II) Non-exempt connected transactions disclosed in accordance with the requirements of the Hong Kong Listing Rules

# (III) Connected transactions related to daily operations (disclosed in accordance with the requirements of the SSE)




							)		01	(	
										0'000	
Connected party	,			Connected relationship	Type of connected transaction	Content of connected transaction	Pricing principle of connected transaction	Estimated amounts in 2019	Actual amounts in 2019	Percentage of amount of the same type of transactions (%)	method of connected
-	(	)	•1					1 ,000.00	, . 0	.00	0
er e								,000.00	1 , 0 .	.00.	0
-	(	)	٠,					0.00	1 .1		0
n								0.00	11 .	0.01	
	(	)	٠,		1	,		1 0.00	10 . 0	100	0
	(	)	٠,		( )			.00		100	0
-	(	)	٠,					00.00	1 . 1	0.0	0
., ·								0.00	. 1	1.	0
								, . 0	, 0. 1	. 1	0
	•,	•						ı ·	1, . 0	0.	0
								, .	, .		01
				01	,		,		., .		υı
									(	01	)

0'000

Connected party	Connected relationship	Type of connected transaction	Content of connected transaction	Pricing principle of connected transaction	Amounts of the connected transaction		method of connected
9					•	100	0
					0.	100	0
·1 ·						100	0
·1 ·							
				1	0 .	1	1
			., ·	,	1		1 1

# (IV) Connected transactions in relation to asset or equity acquisition or disposal



### (V) Amounts due to or from connected parties



#### (i) Guarantee

External guarantees of the Company (excluding guarantees to subsidiaries)

'0,000

) 0 ( )( 0 Guarantees of the Company and its subsidiaries to subsidiaries 0,000 ( ) 1 , Total amount of guarantees of the Company (including guarantees to subsidiaries) ( + ) 1 , (%) ( ) 0 0 ( ) 0

0,000

#### (ii) Cash and Assets Management by Entrusting

, , , , -

( // . . . )

1 , 01 1, 01

### (I) Poverty Alleviation by the Company

1. Ak & her

2. A. A. Mary Alk T. T.

-

(富閩基金會)

1.

F , O In . 65

0. 0. 0. 1.

, , 1. , 1. & ( 11.1 )

,

1

, , ., .. 0.1

•

```
3.
                                                                            0'000
                                                                                        Number and
                                                                                     implementation
      Index
                                                                                        information
                                                                                              , 1
0
                   1.
                                                                                              ,0 0
                                                                       •
                                                                       1.1
                                                                       •
                                                                                               10
                          1.
                                                                                              1 0
                          1.
                          1.
                                                                                              00
                                                                                             1, 10
                                                                                              , 0
                                                                                             1,0
                       .1
                                                                                             1, 00
                                                                                               00
                                                                                              ,000
                                                                                               00
                                                                                               00
```


(全國脫貧攻堅奉獻獎)

4. Alk \*\* bx

## (II) Social Responsibility

, 01 ., ( // . . . ) 01 ., ( // . . . ) 01 ., ...

### (III) Environmental Information



- (2) Colored to the state of the


- .

(1) Fronton 12. 00 , 00 00 , 100 011 ), 100,000 / . 0,000 0,000 / .

# (I) Changes in ordinary shares



# (I) Issue of securities in the Reporting Period



(I) Total number of shareholders

, 1 0, 0

(II) Particulars of shareholdings of the top ten shareholders and the top ten shareholders with tradable shares (or shareholders not subject to selling restrictions) as at the end of the Reporting Period

Particulars of top 10 shareholders									
Name of shareholder (Full name)	Increase decrease during the Reporting Period	Shareholding at the end of the Reporting	Percentage		Pledged or moratorium		Nature of shareholders		
			(%)		shares	Number			
( )	00		1.0						
	(	0, , 1	1.						
	(	-1	11.						
	- , ,	, , 1	1.						
	., .	, ,	1.			,000,000			
110	1, ,	, 00,000	1. 1						
	(	,0 ,	1.1						
00	,0 , 001	, , 1	1.10						
00 00	, 0, 0	, , 0	1.10						

Shareholding of the top ten shareholders not subject to selling restrictions
--

Name of shareholders		Number of tradable shares held without selling restrictions	Type and number of shares Type	Number
( )		1, 0,000		1, 0,000
		0, , 1		0, , 1
		0,000,000		0,000,000
		, , 1		, , 1
		, , 1		, , 1
	., .	, ,		1 1
110		, 00,000		, 00,000
110		,0 ,		,0 ,
00 001		, , 1		, , 1
00 00		, , 0		, , 0

.

(香港中央結算(代理人)有限公司)

.

# (III) Interests and short positions of directors, supervisors and chief executives in shares, underlying shares and debentures

Name	Capacity/nature of interest	Number of shares interested	Percentage of total issued share capital of the relevant class of shares <sup>(3)</sup> (%)	Percentage of total issued share capital of the Company <sup>(3)</sup>	Class of shares
)(1)	1 -	,1 1, ( )	1. ()	1. ()	
-		1 ,0 , 0 ( )	0. 0( )	0. ()	
)( )					

- () . 1,0,0 ()
- 1, 01.
- ),

# (IV) Interests and short positions of substantial shareholders in shares and underlying shares

1, 01 , %

Name		Capacity/nature of interest	Number of shares interested	Percentage of total issued share capital of the relevant class of shares <sup>(4)</sup> (%)	Percentage of total issued share capital of the Company (4)	Class of shares
(	(1)	1	,1 1, ( )	1. ()	1 . ( )	
			0, , 1 ( ) 0,000,000( ) , , 00( )	1 . 0( ) 1 . ( ) 1 .1 ( )	1 . ( ) 11. ( ) . ( )	
,	. ()		, 0 ,0 ( ) , , 0( )	. () 10. ()	1. 1( ) .10( )	
	, . ()		, , 00( )	11.0 ( )	. ()	

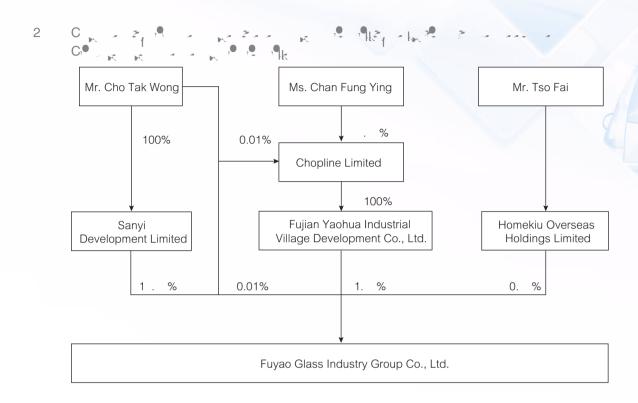
- ( ) 1, 01 .
- () () . , 1, 01 ,

# (I) Controlling Shareholder

The state of the s

, 1 1

# (II) De facto controller



10%

Name of legal person or legal person shareholder

Person-in-charge or legal Date of establishment Organization code

Organization code

Registered capital business or management activities

, 010 100000 000 1 0,000,000 ,

,

# (I) Changes in shareholding of current and resigned directors, supervisors and senior management and their remunerations during the Reporting Period

Name	Position	Gender	Age	Commencement date of the term	Cessation date of the term	Number of shares held at the beginning of the year	Number of shares held at the end of the year	Changes in shares held for the year	Reason for changes	Total remunerations before tax received from the Company during the Reporting Period ( 0'000)	Receiving remunerations from connected parties of the Company or not
		,		, 01	, 0 1	1,	1,	0		1 .	
	-			, 01	, 0 1					1 .	
		1		0, 01	, 0 1					. 0	
		1		, 01	, 0 1					0.	
				0, 01	, 0 1						
				, 01	, 0 1					.00	
			1	, 01	, 0 1					.00	
				, 01	, 0 1						
		-		0, 01	, 0 1					. 0	
		-		0, 01	, 0 1					. 0	

Name	Po	sition		Gender	Age	Commencement date of the term	Cessation date of the term	Number of shares held at the beginning of the year	Number of shares held at the end of the year	Changes in shares held for the year		Total remunerations before tax received from the Company during the Reporting Period ( 0'000)	Receiving remunerations from connected parties of the Company or not
						, 01	, 0 1						
					1 1 0	, 01 0, 01 , 01 , 01 , 01 , 01 , 01	, 0 1 , 0 1 , 0 1 , 0 1 , 0 1 , 0 1 , 0 1	, 00	, 00	0		1 .00 . 0	
(	)		-			, 01	0, 01					1.0	
	`		-		1	, 01	0, 01					1.0	
(	)		,			, 01	, 01					.1	
	1			1	1	1	1	1 ,0 1	1 ,0 1		1	, .	1
				1.					,				

,

.

### Name Major working experience

00 .

01 ( 01 ), 01 , 00

理有限公司),

001 00 , 000,

1 . 00 ,

01 . .

Name

## **Major working experience**

000,

1

## Name Major working experience

011. 00 ) 01 , ( 01 . . ) 010 01 , 010 00 .), 00 . . . 1 1 0, 00 01 . 01 . 010 01 001 010. . ) ( 000. 01 . 01 . . ., . ( ), 00 01 . 1 ,

00 .

1

Name

Major working experience

1 0.

1

## Name Major working experience

0000 ). . ) 00 01 01 . . 1 . 1 . . . . 001 00 . 010. 1 . . 1 001. . 01 . 01 , 00 00 1 0, 011 00 ,

Name

00

```
Major working experience
                                                   01 .
                               , 01 ,
                       01
                                          010
                                                  01,
                       010,
                                                  00
     00 ,
               00 . .
00 .
                                             1 1.
                                                01 . .
                                       01
                                                01,
                                                  01
             . (福耀玻璃集團(重慶)有限公司)
                                         00
                                                 01 .
                (《工商管理核心課程研修班結業證書》)
                          01 .
   01 . .
                                              01 ,
( )
., .)
01 . .
              ., .( ) 01
   011
              01 . .
```

010. .

```
1
```

```
Major working experience
Name
                                     01
 ( )
                         01
                                                       00 .
                                           01
                                00
                           00
                                                    &
                            00 .
                                                     )
                         ),
                                         011,
                                                                      ),
                                                    00 ,
                                   00
                                         001
 ( )
                         01
                                       01 .
                                                                 00 1 ),
                           . (深圳華大基因股份有限公司) ( 00 ),
                                                             01
                                                                          01 ,
                                    011
                                              01 ,
                                                                           010
                       011
                                                                      00
              00 .
                                               001
```

00 .

010,

88 A. . . . . 2019

Name Major working experience

(II) Positions in other entities

Name	Name of other entities	Position held in other entities	Commencement date of term	Cessation date of term
	.,		, 01 10, 01 , 01 , 01 1 , 01 1 , 01	, 01 , 0 0 , 0 0
			1 , 01	
	,	-	1 , 01	1 , 0 1
	., .	-	, 01	, 00
	4	-	1 , 01	1 , 0
			1, 01	
	& ., .	-	1 , 01	
		-	, 01	
	•1	-	, 01	
	·	-	1, 001 , 01	, 0 1
	ч .	-	1 , 01	
		-	1 , 01	11, 0 1
	9 .	-	, 01	, 0
		-	1 , 01	1 , 0 1
	9	-	, 01	0, 0 0
	., .		, 01	
			, 01 1, 01	
	&		, 00	
	( ) ., .	_	. 011	

Name

Name of other entities		Position held in other entities	Commencement date of term	Cessation date of term
		-	, 01	, 0
			10, 01	
	٠,	-	1 , 01	1 , 0
·		-	1 , 01	1 , 0 1
		-	1 , 01	1 , (
		-	, 01	, 0
	,			
,				
			-	•

).

).

0

```
1.1(1)

1. (1)

1. (1)

1. (1)

1. (1)

1. (1)

1. (1)

1. (1)

1. (1)

1. (1)
```

# (I) Employees

0

# **Composition of professions**

Type of profession

NI.	1100	hor	~f	staff	
INC	41111	nei	Οı	Stail	

1 , , 0 1,

**Education level** 

Type of education level

### Number of persons

,0 ,1 0 1

# (II) Remuneration policy

# (III) Training plan

. - - ( ( )0 )1 .1 . ( )0. ( , ( )0. ( )0. ( )0.

,

1 ).

1.

01 01

01

, . . ,

-,

, ,

,

01 ,

, , ,

, ,

(I) Shareholders to Convene an Extraordinary General Meeting

. 10%

(II) Shareholders to Convene a Meeting for a Certain Class of Shareholders

(III) Procedures for Putting Forward Enquiries to the Board of Directors and Relevant Contact Details

(IV) Procedures for Proposing a Resolution to the General Meeting and Relevant Contact Details

%

(I) The Board of Directors

1, 01 .

,

·
,
,
,

# (II) The Management

, ,

•

# (I) Directors' Attendance at the Meetings of the Board of Directors and General Meetings

		Number of		Attendance at meetings of the Board of Directors						Attendance at the General Meetings	
Name of Directors	Whether he/she is an independent director	meetings of the Board of Directors required to attend	Number of times of attendance in person	Number of times of attendance through communications	Attendance rate (%)	Number of times of attendance by proxy	Number of absences	Absent for two consecutive meetings	Number of General Meetings attended	Attendance rate (%)	
				1		1	0		1	0	
				1		1	0		1	0	
				1	100	0	0			100	
		1	1	0	100	0	0		1	0	
				1		1	0		0	0	
				1	100	0	0		1	0	
				1	100	0	0			100	
		1	1	0	100	0	0		1	100	
		1	1	0	100	0	0		1	100	
( )				1		1	0			100	
( )				1	100	0	0		1	0	
(	)		1	1	0	1	0		0	0	
•							,		,	01 , .	
-									-		
						01					
			0, 01 .	,							

# (II) Training of the Directors

,

1, 01 ,

1, 01

		Duration of training (Hours)	
Director		A	Н
Executive directors			
		1	1
		1	1
( )		1 11	1
( )		1 1	
Non-executive directors			
		1	1
		1	1
		1	1
Independent non-executive directors			
		1	1
			1
/		4	1
( )		1	11 11
( )		•	
1.	,		
01 ,		,	,
-			
-		01	
	0, 01 . ,		

(III) The Performance of the Duty of Corporate Governance by the Board of Directors

)

-

( // . · ). -

.10(1) - , .10

-. -

·

0 01,

. , ,

.10( )

.1

,

,

. ,

# (I) The Strategy and Development Committee

1 , 01 1.	,
ı	
01 , .	
100%	
• •	
, 01	,
( )	

(II) Audit Committee

,

.

1

,

.

,

```
Session of meeting
                 Date
                            Topic
                                                                Attendance
                                           01
01
                   1 , 01 1.
                                 01
                                                            01 ,
                                 01 , .
                                   ., . 01 , .
                                                         01 , .
                              10.
                                         01
                     , 01
                                             01
        )
                       , 01 1.
01
                       0, 01 1.
                                                   01
                                    01
                                                                               0,
      01 .
```

## (III) Nomination Committee

. .1

1

. , . , . . , , , , , ,

,

ltem	Category	Category	Percentage in the members of the Board of Directors
			%
	0- 0 1- 0		%
	1- 0	1	11%
	1- 0	4	%
	-	1	1 %
	-		%
			% % %
			%
	- -	0 1	0 11%
	10	,	%
			%
(			

Attendance

Session of meeting Date Topic 1 , 01 1. , 01 1.

0, 01 .

## (IV) Remuneration and Assessment Committee

01

01

0, 01 ,

112 A. . . . 2019

, , 01

,

0, 01

0, 01 .

Session of meeting Date

1 , 01

( )

(

•

. .

,

01 , 01 ,

. 01 , .

.

Topic Attendance

01 . ,

· ·

- , . .

, , 01 , 01 0, 01 ,

,

,

.

```
Session of meeting
                              Topic
                                                          Attendance
                 Date
                 1 , 01 1.
                                                 01
                                                      01
                                                 01
                                                     100%
                      , 01
                                           01
                        , 01 1.
                                           01
                       0, 01 1.
                                           01
```

01 ,

1 , 01

(

1 , 01

.

1 , 01 , 01 ( 01 ),

, 01 ( // . . . )

). .

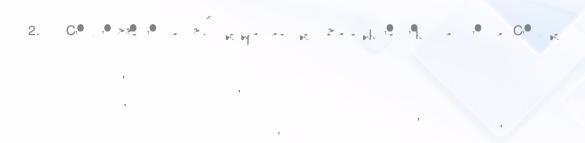
, ,

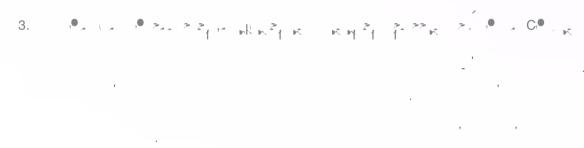
### (I) Statement of the Responsibilities for Internal Control

## (II) The Establishment of Risk Management and Internal Control System of the Company

1. Property Representation of the second of

, ,





(III) Review of Risk Management and Internal Control System

(IV) Internal Audit

01 .

Name of bonds	Stock short name	Code	Issue date	Maturity date	Balance of bonds	Payment of interest and principal	Stock exchange
01	1 01	1	, 01	, 01	0		

## **Interest Payment of Corporate Bonds**

```
01
1
                    .00% (
                                      ).
1.
                                      , 01 1, 01.
                                                          01
                                 01
                                               1 , 01
                                                . ).
                                                1, 01 .
                                       , 01
                                                          01
                                  01
                                                1 , 01
                                                . ).
                                                             , 01
       1, 01 .
                   , 01
                                  (
                   10, 01
```

#### Repayment of Bank Loans with Capital Raised from Current Corporate Bonds

No.	Name of banks		Amount	Payment date
1	,	( )	0, , .	, 01
	1	( )	0, , 0 .	, 01
	, , , , , ,		0,000,000.00	, 01 1, 01
			10, ,1 1.	

#### Replenishment to Liquidity with Capital Raised from Current Corporate Bonds



#### 2. Procedures for the Use of Proceeds

限公司),

## **Credit enhancement mechanism of Current Corporate Bonds**

#### **Debt repayment plan of Current Corporate Bonds** 2.

, 01 ( // .

```
( . .
    , 01 1, 01),
, 01. ,
    10, 01 ( . . . ), ( . . . ).
, 01 ,
01
                         01
, 01 ,
01
, 01 ,
01
1, 01 ,
                         01
                                , 01 , , 01 , , 01
( // . . . )
```

```
0'000
Main indicators
                                                          01
                                            2019
                                                                            (%)
                                       579,397.59
                                                                            - .
- .00
                                             1.20
                                                            1.
                                            0.98
                                                            1.00
                                                           1. %
                                                                           . 0%
                                          44.96%
                                             0.47
                                             7.95
                                                           1 .11
                                                            1 . 1
1 .
100%
100%
                                            14.51
                                            12.56
                   (%)<sup>()</sup>
                                            100%
                   (%)(10)
                                            100%
(1)
( )
                                  ) ÷
( )
                                       ) × 100%
( )
```

(10) / × 100%

, ,

```
126 A. . . . 2019
```

```
To the Shareholders of Fuyao Glass Industry Group Co., Ltd.
(
Opinion

1 01.

Basis for Opinion

( )
```

## **Key Audit Matter**

#### **Key Audit Matter**

( ) ( )

.

#### How our audit addressed the Key Audit Matter

.

**Other Information** 

Responsibilities of Directors and Those Charged with Governance for the Consolidated Financial Statements

# Auditor's Responsibilities for the Audit of the Consolidated Financial Statements (Continued)

#### **PricewaterhouseCoopers**

1	0
/	0

	As at 31 December				
	2019 RMB'000	01 '000			
ASSETS Non-current assets					
, 	18,037,545 701,329 1,050,928	1 ,11 ,1 1,0 0,			
10 10	376,042 43,948 155,857	, 0, 0 1 ,0			
- 11 1 - 1	518,505 180,000	0,1			
	21,064,154	1 , ,101			
Current assets  1 1 1	3,280,465 4,492,347 860,894	, 1, 0			
1 1 1 1	784,418 85 3,485 8,352,669	, , 1			
	17,774,363	1 , 1,1 0			
Total assets	38,838,517	, 0 , 1			
EQUITY AND LIABILITIES Equity attributable to owners of the Company					
1 1	2,508,618 6,202,553	, 0 , 1 , 0 ,			
1 1	2,830,500 9,840,932	, , 1 ,1 ,1			
Non-controlling interests	21,382,603 (1,285)	0, 0 , 0 (1,0)			
Total equity	21,381,318	0, 0 ,			

1 01	(	)	
		As at 31 D	ecember
		2019 RMB'000	01 '000
LIABILITIES Non-current liabilities			
-	0	1,193,000 571,282 72,491	1, ,
	1	161,080 673,449	1 ,
		2,671,302	1, ,
Current liabilities		4,206,392 695,400 264,917	, , , 0 1,
	0 1	9,525,806 3,795 85,983 3,604	,1 , ,0
-	'		,
		14,785,897	1 , 0 , 1
Total liabilities		17,457,199	1 , 00,
Total equity and liabilities		38,838,517	, 0 , 1
1			
	1 0 1		0 0

Chen Xiangming

Cho Tak Wong

Profit for the year

Other comprehensive income:

062,934 omprehensive income for the year, net of tax

Year ended 31 December

2019
RMB'000

2,897,617

162,490

1 ,

Share

	Note	Share capital	Share premium '000 ( 1 )	Other reserves	Retained earnings	Total '000	interests '000	Total equity	
Total equity at 1 January 2018		, 0 , 1	, 0 ,	1,,	, , 0	1 , 0 , 0	1	1 , 11,	
Comprehensive income:					,11 ,	,11 ,	(1 , 1 )	,10 , 0	
Other comprehensive income:				1 ,		1 ,		1 ,	
Total comprehensive income					,11 ,	1 1	(1 , 1 )	1 1	
<b>Total transaction with equity holders:</b> 01 01					(,,,10)	( , , 10)	(1 ,0 )	( , ,00 )	
Total transaction with equity holders, recognised directly in equity					( , , 10)	( , , 10)	(1 ,0 )	( , ,00 )	
Appropriation to statutory reserve	1			, 0 (1,0 )	( , 0)	(1,0 )	1,	1,	
Balance at 31 December 2018		, 0 , 1	, 0 ,	, , 1	,1 ,1	0, 0 , 0	(1,0)	0, 0 ,	
Total equity at 1 January 2019		2,508,618	6,202,553	2,329,412	9,163,125	20,203,708	(1,034)	20,202,674	
Comprehensive income: Other comprehensive income:		_	-	-	2,897,868	2,897,868	(251)	2,897,617	
Other comprehensive income:		-	-	162,490	0 18	QBT8.5 0 0 8.5 30 <del>3</del> .:	3065 314. <b>992</b> 94 <b>90</b>	n( )TjETq 1 0 0 1 357	7.1647 314.1624

Attributable to owners of the Company Other

Retained

Non-controlling

Share

,			
		Year ended 31 D	
		2019 RMB'000	01 <i>'000</i>
Cash flow from operating activities	( )	5,365,526	,О ,
	-	(664,615)	( 1 ,0 )
Net cash generated from operating activities	-	4,700,911	, 1, 0
Cash flow from investing activities			
ı	( )	40,473	,
	( )	303	
,		(20,314) (2,682,354)	( 0,1 1)
,		(25,180)	(1, )
		(71,968)	( 0, )
		(465,000)	( ,000)
	10	330,788	1,
	10	4,832	, 0 1 ,
,	-	189,127	10 , 0
Net cash used in investing activities	-	(2,699,293)	( , 1, 1 )
Cash flows from financing activities			
		16,917,757 (14,637,413)	1 , , (1 , 1, )
,	1	(1,881,463)	( , , 10)
·		– (428,609)	(1 ,0 ) ( 0 ,0 )
	_	(85,809)	
Net cash used in from financing activities	-	(115,537)	( ,0 0,00 )
Net increase/(decrease) in cash and cash equivalents		1,886,081	( , )
		6,357,656 108,932	, О ,
	-		,
Cash and cash equivalents at end of the year		8,352,669	, ,

## 1. Corporate Information

## 2 Summary Of Significant Accounting Policies

1 01

## 2 Summary Of Significant Accounting Policies (Continued)

2.1 B<sub>K</sub> > 1 (C. 2(. )

() - K K - K K K B - C - P.

1

-

01 01

.

1 .

1,

01

(m) m > m/ - m > m - k

1 01 01 -

. , 1

Lease liabilities recognised as at 1 January 2019

-

'000
,1 (1 , 0 ) (1 ,0 _)
0,
11,0
11,0
1, 0 ,1
11,0

01

2.2 C  $\mathbb{Z}_{\mathbb{Z}_{+}}$   $\mathbb{Z}_{+}$   $\mathbb{Z}_{+$ 

0,00 ,000

0 ,1 ,000.

1, 0 ,000

1, ,000

0,1 ,000

1 .

## 2 Summary Of Significant Accounting Policies (Continued)

2.3 (C. 21. )

2.3.3 - KK FK K --

01

2.4 A ,• 7

0% %

# 2 Summary Of Significant Accounting Policies (Continued)

11

,

,

·

2.6

.

11,

,

<del>-</del> ,

2 Summary Of Significant Accounting Policies (Continued)

01

( ) ••• •• × ×

# 2 Summary Of Significant Accounting Policies (Continued)

2.8

.

10 0 10 1

( .11).

/( )

2.9 , ( .11).

· ·

# 2 Summary Of Significant Accounting Policies (Continued)

01

2.10 - Ky \*k K \*

(<u>,</u>) ,•,• 1

.

# 2 Summary Of Significant Accounting Policies (Continued)

2 Summary Of Significant Accounting Policies (Continued)

2.13 Fz (G. 21. )

01

2.13.3

, ( ),

/( )

.

.

## 2 Summary Of Significant Accounting Policies (Continued)

2.13 Fz → (C<sup>0</sup> ≥ ...)

2.13.3 . . . . . . (C♠ ≥ . . )

.

.

.

2.13.4

.1 .

2.14

,

,

.

## 2 Summary Of Significant Accounting Policies (Continued)

01

2.17 C<sub>K</sub> K K , 17 K.

2.19 K. K. M.

2

1 01

**Summary Of Significant Accounting Policies (Continued)** 

2.21 B. . z

2.22 B, • , • z

/( ) '.

2 Summary Of Significant Accounting Policies (Continued)

2.24 C

01

( ) C == = ,• = .

## 2 Summary Of Significant Accounting Policies (Continued)

2.24 G ... (Ci z ...)

2.25 E

- () ... \* • •

-. -

# 2 Summary Of Significant Accounting Policies (Continued)

2.25 E (C. 2 (a))

## 2 Summary Of Significant Accounting Policies (Continued)

,

.

, 0 .

2.29 D>>-. > .

( ). .

1

,

**Summary Of Significant Accounting Policies (Continued)** 

2.31

01

1 01,

).

),

# 2 Summary Of Significant Accounting Policies (Continued)

2.31 (G. 26. )

,

# 2 Summary Of Significant Accounting Policies (Continued)

01

2.32

2.33 D>>... > > ... #

2.34

## 3 Financial Risk Management

, ),

( ), . ,

.

1 01 01,

,

/( )
10%
10%
10%
10%

## Year ended 31 December

( ).

10%

2019 <i>RMB'000</i>	01 <i>'000</i>
(330,502) 330,502	( , 1 )
(25,232) 25,232	( , 0 )

# 3 Financial Risk Management (Continued)

1 01 01, 0

/( ) 0 0

()

.

, ,

#### Year ended 31 December

2019	01
<i>RMB'000</i>	'000
(5,350)	( ,1 1)
5,350	,1 1

,

# 3 Financial Risk Management (Continued)

·
-

, 1 01 (

At 31 December 2019

	1 to 2	2 to 3	Over 3	
Current	years	years	years	Total
0.09%	7.99%	43.04%	-	-
0.400.400	404	074	4.550	0.400.440
3,460,106	191	271	1,550	3,462,118
3,006	15	117	_	3,138
			1,550	1,550
3,006	15	117	1,550	4,688

Total loss allowance

### 3 Financial Risk Management (Continued)

3.1 Fz (C. z. )

() C. z z (C. z. )

01

Opening loss allowance as at 1 January 2019 – calculated under IFRS 9

Trade receivables Other receivables 2019 2019 01 01 RMB'000 000 RMB'000 000 2,679 23,812 17,666 2,846 (132)(6) (831) (1, 0) 4,688 41,346

1

At 31 December

2019 <i>RMB'000</i>	01 '000
(21,350) 838	( ,1 )
(20,512)	( ,1 )

F 2 1 . 163

1 01

# 3 Financial Risk Management (Continued)

1 01

.

(

# 1 01

## 3 Financial Risk Management (Continued)

As at 31 December 2019

( 1)

Less than 1 year RMB'000	Between 1 and 2 years RMB'000	Between 2 and 5 years RMB'000	Over 5 years RMB'000	Total <i>RMB'000</i>
9,612,747 7,008	631,553 7,008	602,655 21,024	- 70,081	10,846,955 105,121
95,034 3.795	88,735	213,904	326,436	724,109 3,795
3,652,981				3,652,981
13,371,565	727,296	837,583	396,517	15,332,961

As at 31 December 2018

# 3 Financial Risk Management (Continued)

. , . . .

, .

( 0) ( ) - ( 1) ( 1)

Net liability to equity ratio

As at 31 December

AS at 31 L	December
2019	01
RMB'000	'000
10,718,806	. 00. 01
657,265	, 00, 01
76,095	
(8,352,669)	( , ,
3,099,497	,0 ,
21,381,318	0, 0 ,
24,480,815	, , 1
12.66%	.1 %

# 3 Financial Risk Management (Continued)

### 3 Financial Risk Management (Continued)

```
3.3 F (C 2 2 )

()

()

1 01

Note receivable receivable at fair value.
```

Structure financial product	Structure deposits	Foreign currency swap contracts	Forward foreign exchange contract	Foreign currency option contracts	at fair value through other comprehensive income	<b>Total</b> '000
1, 01	, 1	0	1	4.0		1,
				- ,1 0	, 1,	10, , 1
- , 1	- , 0 ,0	11,	- ,	,	- , ,01	- , ,
, 1		-11,	- ,	-,1	-10,	,
	financial product '000	financial product 0000 Structure deposits 0000 0000 1, 01	Structure   financial   Structure   gwap   contracts   ///////////////////////////////////	Structure   financial   Structure   ground   Structure   swap   exchange   contract   contract	Structure financial Structure product deposits contracts 000 000 000 000 000 000 000 000 000 0	Structure financial Structure product deposits 000 000 000 000 000 000 000 000 000 0

Closing balance as at 31
December 2019 - 860,894 85 - -3,795 784,418 1,641,602

\* ( )

01 10, 10,

() French ex skn - x knows - n - n - n - n - s - 1

- ( ). ( ).

4 Critical accounting estimates and judgements

- () E > ~ 1 1 k/2 & > 1 k k/2 1 1 1 1 k k a 1 2 1

- () C -- K -- E -- K

# 4 Critical accounting estimates and judgements (Continued)

- 1 .. ,

# 6 Property, Plant And Equipment

	Buildings and freehold land	Machinery and equipment	Electronic and other equipment	Tools, moulds, vehicles and others	Construction in progress	<b>Total</b> '000
Balance at 1 January 2018	, , 1 0,0 0,1	, , ,1 , 0 1 , 0	1,1 , 11 ,0 0 1 , 1,	,0 0 ,	, , ,1 ( ,10 , ) 1 , 1	1 ,1 1,0 1 ,
( ())	,1 (1,00) (1, ) (0, )	1 , ( , ) (1 , ) ( , )	( 0, ) ( , 1 ) ( 1 , 1)	( , ) (1 , ) ( , 0)	( , )	(1 , ) (1 , ) ( , 1) (1, 0, )
At 31 December 2018	, 0 ,	1 1	1, , 1	<u>, , , , , , , , , , , , , , , , , , , </u>	, , 1	1 ,11 ,1
	(1, 1, 0)	11, 1, 1	, , 0 (1,1 , ) 1, , 1	1, , ( 0, )	, ,1	( , 1 , 0) 1 ,11 ,1
At 31 December 2018	, 0 ,	1 1	1, , 1	,	, , 1	1 ,11 ,1
	63,090 575,693	58,875 820,315	2,870 373,409	199 2,599	17,353 (1,772,016)	142,387 -
( ())	- 121,443 (1,565) -	374,690 (22,695)	197,205 (11,417)	364,844 (14,073)	19,002 1,699,881 –	19,002 2,758,063 (49,750)
( )	(308,560)	(940,492)	(389,627)	(308,625)		(1,947,304)
	5,355,439	7,554,388	1,609,354	617,331	2,901,033	18,037,545
At 31 December 2019	7,208,245 (1,852,806)	12,776,290 (5,221,902)	3,097,059 (1,487,705)	1,854,294 (1,236,963)	2,901,033	27,836,921 (9,799,376)
	5,355,439	7,554,388	1,609,354	617,331	2,901,033	18,037,545

0 , ,000 ( 1

### 6 Property, Plant And Equipment (Continued)

( ) 1 01 , 01 1,1 , 0,000).

#### 7 Leases

( ) A 19. - 19. 2 2 - - No. - --

#### Right-of-use assets

Lease liabilities

-

31 December 2019 RMB'000	1 01 °
628,389 4,135	1,0
39,490 29,315	0,1
701,329	1, 0
85,983 571,282	1, 0 ,1
657,265	11,0

\* 1 1 01, ...

# 7 Leases (Continued)

(-) A 19- - 19- 2- 2 - 10- 19- 219 R

Depreciation charge of right-of-use assets

2019	01
RMB'000	'000
82,854	
376	
13,250	
11,086	
107,566	

8 Land Use Rights

0 .


( )

#### Year ended 31 December

Year ended 3	3 i December
2019	01
RMB'000	'000
1,050,397	,
328	
25,180	1,
_	1, 0
_	(1,1)
(24,977)	( , )
1,050,928	1,0 0,

9 Intangible Assets

				Computer			
	Goodwill	<b>Patents</b>	License fee	software	Mining rights	Others	Total
	'000	'000'	'000	'000	'000	'000	'000
Year ended 31 December 2018							
	,	, 1	,	, 1, 0	,1	1,	1 ,
			1, 1	1, 0			0
	,0		., .	, 0	, 1	1,	1 , 0
				( , 1 )			(,1)
( )		(1, )	( , )	(1, 0)	( )	( )	( )



# 9 Intangible Assets (Continued)

Year ended 31 December

		Year ended 31 December	
		2019 <i>RMB'000</i>	01 '000
)	·( ()) ·, ·( ()) ·, ·( ()) ·, ·( ())	74,942 62,744 11,934 4,087 1,234	, 11, ,0
	_	154,941	1 , 0

(a) F √ ( 2 ~ ) ~ ≥ 2 G .

 Year ended 31 December

 2019
 01

 %
 %
 %- 1%

- % % % %- 1%
1 % 1 %
1 % 0% 1 %- %
- %

#### Year ended 31 December

2019	01
% 1 % % %	% 1 % %

### 9 Intangible Assets (Continued)

- % 1 % % - %

 Year ended 31 December

 2019
 01

 %
 %

 1 %
 1 %

 %
 %

 %

 %
 %

 %
 %

 $(\ ) \qquad J_{{}^{\bullet}\!{}^{\bullet}\!{}^{\bullet}\!{}^{\bullet}} \ \vdash \ F \quad {}^{\bullet}_{K}{}^{\bullet} \ A \ \stackrel{\bullet}{\longrightarrow} \ \stackrel{\bullet}{\longrightarrow} \ . \quad \times \qquad . \quad C^{\bullet}_{\bullet}, \quad .$ 



Year ended 31 December 2019

01

%

1 %

1 01 01,

## 9 Intangible Assets (Continued)



Assumption


Approach used to determining values

### 10 Investments Accounted For Using The Equity Method

#### Year ended 31 December

rear chaca or becomber		
2019 <i>RMB'000</i>	01 <i>'000</i>	
43,948 155,857	0, 0	
199,805	0 ,	
205,737 - - (5,932)	, 0 11 , ( , 0)	
199,805	0 ,	

# **Investments Accounted For Using The Equity Method (Continued)**



## 10 Investments Accounted For Using The Equity Method (Continued)

(-)	Α ,•	The same	( 1 - 2	( - )										
	( <del>*)</del>	, <b>9</b> [,•	, <b>€</b> , '	,•	 · k - ,•	> K	, <b>0</b> ***	' K	1 የተጠተለ	K T	к	K~ ***	, w.	K

Profit/
Assets Liabilities Revenues (loss) N1 0 0 1 297.6378 486.87

# 12 Deferred Income Tax Assets And Liabilities

01

As at 31 December				
2019 RMB'000	01 '000			
283,594 742,260	1 ,			
1,025,854	,1			
(507,349)	( ,)			
518,505	, 1			
22,370 646,059	0, , 1			
668,429	,			
(507,349)	( ,)			
161,080	1 ,			

## 12 Deferred Income Tax Assets And Liabilities (Continued)

Deferred income tax assets	Tax losses carried forward(a)	Impairment provision	Accruals	Unrealised profit (b)	Government grants	Others	<b>Total</b> '000
At 31 December 2018	, 0	,	,	1 1,	,1 1	j	,1
	1 , 1	( )	, 1	10,	1 ,00	1 ,10 ,1	1,0
At 31 December 2019	600,999	4,089	75,628	202,125	56,329	86,684	1,025,854

Withholding

Deferred income tax liabilities	taxation on unremitted earnings of certain subsidiaries	Depreciation of property, plant and equipment	Others	Total
Deferred income tax habilities	'000	'000	'000	'000
At 31 December 2018	0, 1	, 0	3	,
	1 , 1	( , )	( , 0 ) ( ,1 1)	( , )
At 31 December 2019	63,976	520,283	84,170	668,429

13 Inventories

As at 31 December

2019

As at 31 December

1 01

## 14 Trade And Other Receivables

	2019 RMB'000	01 '000
Trade receivables due from third parties (a):  ( 1 ( ))	20,011 3,462,118 (4,688)	10, 00 , , ,
	3,477,441	, 0 ,10
Other receivables due from third parties (b):	504,702 (41,346)	(,1_)
	463,356	· · · · · · · · · · · · · · · · · · ·
Amount due from related parties (Note 38(c)):	182,681	, <u> </u>
Others:	222,502 326,367	0,1
	548,869	
Trade and other receivables	4,672,347	, ,
- ()	(180,000)	( )
	(180,000)	()
Trade and other receivables – net	4,492,347	1 1

14 Trade And Other Receivables (Continued)

01

() 1 01, -0 1. , % . ,

## 14 Trade And Other Receivables (Continued)

( )

				25,729	
				327,599	
				41,346	
				93,414	
					_
				504,702	
( )	1	01	01 ,		

() 1 01 01,

.1

## 15 Cash And Cash Equivalents And Restricted Cash

()

As at 31 December						
2019 RMB'000	01 <i>'000</i>					
8,356,154 (3,485)	( , 1 )					
8,352,669	, ,					

As at 31 December

01 '000

1 , 1 , 1 1, 00

, 1 , 0

2019 RMB'000

16,614

# 15 Cash And Cash Equivalents And Restricted Cash (Continued)

( )

### As at 31 December

710 41 01 2	
2019	01
RMB'000	'000
1,586,612	1, 1,
6,445,195	, 0,
260,106	111,0
20,390	,
40,366	10, 0
8,352,669	, ,

( )

### As at 31 December

2019	01
RMB'000	<i>'000</i>
3,485	, 00
	,11
3,485	, 1

### As at 31 December

2019	01
RMB'000	'000
3,030	1,
24	,
431	,1
3,485	, 1

# 16 Financial Instruments By Category

Finan	cial asset	is				
						1 1
			(	)		1
(	)					1 1

Financi	ial I	iabil	lities

	*		0
-			1 1

•

2019 RMB'000		01 '000
4,492,347 8,352,669	,	,
784,418		
860,894 85		,
14,490,413	1,	1,0

2019 RMB'000	01 '000
4,206,392 10,718,806 657,265 76,095	, , , , , , , , , , , , , , , , , , ,
3,795	
15,662,353	1 , , 1

.

( )

1 01

17 Financial Assets At Fair Value Through Profit Or Loss, Financial Assets At Fair Value Through Other Comprehensive Income And Derivative Financial Instruments

17 Financial Assets At Fair Value Through Profit Or Loss, Financial Assets At Fair Value Through Other Comprehensive Income And Derivative Financial Instruments (Continued)

( ) 1 01 , 1 01 1 ,000,000 1, , ,000, 01 ). (

# 19 Share Premium, Other Reserves And Retained Earnings

				Other res	serves	
	Share premium	Retained Earnings	Statutory reserves	Currency translation differences	Capital reserve	Total
Balance at 1 January 2018	, 0 ,		1, 1 ,	( 0 , 0 )	1, 0	1, ,
()		( , 0) ,11 , ( , , 10)	, 0			, 0
				1 ,	(1,0 )	1 , (1,0 )
At 31 December 2018	, 0 ,	,1 ,1	, 0,	( 1, )	0,	, , 1
Balance at 31 December 2018		,1		( 1, )	0,	, , 1
()		( , ) , , (1, 1, )	,			,
At 31 December 2019	, 0 ,	, 0,	, , 0	1 1,01	0,	, 0, 00
( )	),				10%	
,				0%		
,	j	1	·			
		%				

## 20 Borrowings

Non-current:

( )

Current:

()

**Total borrowings** 

- (,) 1 01,
- (z) C<sub>1</sub> , B<sub>1</sub> . B<sub>1</sub> . O1 ,

01 01,

### As at 31 December

2019 RMB'000	01 <i>'000</i>
2,227,206 - (1,034,206) - 1,193,000	1, 0, , 1 (1, 0 , 1
8,491,600 - - 1,034,206	, 1 , 0 0,1 0 00, 1, 0 , 1
9,525,806	,1,
10,718,806	, 00, 01

( 01 0,000)

·

			Issuance date	Maturity	Interest rate	Principal amount ( '000)
	-1	01	01 -		.00%	00,000
( )	C₁•	Table inc				

	ls	suance date	Maturity	Interest rate	Principal amount ( '000)
-1	001	01 11	0	. 0%	00,000
-1	001	01 0	0	. 0%	00,000
-1	00	01 0 1		. %	00,000
-1	00	01 0 0	0	.1 %	00,000
-1	00	01 0		. 0%	00,000

# 20 Borrowings (Continued)

( )

(- )

( )

1

AS at 31 L	Jecember
2019	01
RMB'000	'000
9,363,671	1
1,355,135	, , '
-	, 10
10,718,806	, 00, 01

As at 31 December

2019	01
<i>RMB</i> '000	<i>'000</i>
7,779,756	, , 01
2,939,050	1, 0, 00
10,718,806	, 00, 01

As at 31 December

2019	01
RMB'000	'000
9,525,806	,1 ,
593,000	,000
600,000	
10,718,806	, 00, 01

# 20 Borrowings (Continued)

( )

.

( )

-.

01 1 01.

## As at 31 December

01

2019	01
3.42%	. 0%
3.29%	. %
0.61%	0. %

As at 31 December

2019 RMB'000	01 '000
1,193,000	1, ,
1,152,326	1, 10,

21 Long-term payables

( )

As at 31 December

2019 RMB'000 '000 76,095 (3,604) 72,491

0 .

## 22 Deferred Income On Government Grants

01

-

, 0,000 01 ,

()

As at 31 December

2019 RMB'000	01 <i>'000</i>
673,449	, ,11
673,449	j

#### For the year ended 31 December

01 <i>'000</i>
1, 10 , 0 ( 0, ) 
1

## 23 Trade And Other Payables

( ())

01 01, 1

As at 31 December 2019

01 RMB'000 '000 1,203,449 860,740 1, 1,1 , ,01 473,972 462,128 274,093 79,440 11 , 59,042 0, 1 793,528 0, 4,206,392

24 Contract Liabilities

As at 31 December

2019 RMB'000 '000 695,400 , 0

(<sub>bx.</sub>)

Year ended 31 December

2019 <i>RMB</i> '000		01 '000
207,027	1 ,	

## 25 Revenue And Cost Of Sales

### Year ended 31 December

201	9	01	
Revenue	Cost of sales		
RMB'000	RMB'000	'000	'000
18,957,337	12,540,656	1 , 1,	1 , , 0
3,644,798	2,421,573	, 0,	1, ,
1,903,485	1,838,824	<u>,                                      </u>	, 1
24,505,620	16,801,053	,1 ,	1 , ,
(3,401,742)	(3,401,742)	( , 0, 0) _	( , 0, 0)
21,103,878	13,399,311	0, ,	11, ,

() a rate of the Thinan

#### Year ended 31 December

2019 RMB'000			01 '000	)
10,809,575 9,554,837 10,294,303	1 <sup>-</sup> 1 <sup>-</sup>	1, 1,0	, ,0 , 1	1
21,103,878	(	Э,	,	

( ) 1 01 ,

( ) 1 01 , 1 , ,000

(

## 26 Other Income

()

( )

#### Year ended 31 December

Tour chaca of becomber		
01		
'000		
11 ,00 		
1 , 0		

## 27 Other Gains - Net

( ())

, ( ()) ( )/ ()

### Year ended 31 December

rear ended 31 December		
2019 RMB'000	01 <i>'000</i>	
135,764 –	, 1 ,0	
-	( , 1 )	
98,833	,	
(10,432) (35,748) (9,277) (732) (177,337) 6,804	( , ) (1, ) ()	
7,875	1,00 , 0	

# 28 Expenses By Nature

, ( )

-

( )

-- ( 1)

#### Year ended 31 December

Year ended 31 December		
2019	01	
RMB'000	'000	
6,461,684	, ,	
(60,928)	(1,)	
4,463,949	, , 0	
1,947,304	1, 0,	
1,766,319	1, ,1	
635,656	1, 1	
408,600	,	
204,783	1,	
229,076	,	
106,024	,	
107,566		
70,619	, 1	
88,490	, 0	
81,236	,	
100,060	,	
50,876	,0	
24,977	j	
76,608	1	
-	,	
5,736	,_	
903	,0	
3,940	,	
1,114,753	0,	
17,888,231	1 , ,1	

29 Employee Benefit Expenses (Including Directors, Supervisors And Senior Management's Emoluments)

### Year ended 31 December

2019 <i>RMB</i> '000	01 '000
3,682,377 673,022 108,550	,1 ,1 0 , , , , , , ,
4,463,949	, , 0

01

#### Year ended 31 December

( 01

2019 RMB'000	01 <i>'000</i>
9,741	, 00
319 435	1
10,495	, 1

#### **Emoluments bands**

,000,001	, 00,000
, 00,001	,000,000
,000,001	, 00,000
, 00,001	,000,000
,000,001	, 00,000
, 00,001	,000,000
,000,001	, 00,000

Year ended 31 December		
01		
1		
1		
1		

,

## 30 Finance Costs - Net

Finance income:

Finance cost:

( ,

,

Finance costs - net

Year ended 31 December

01 <i>'000</i>
(,0)
0 , ( 1,10 )
, 0
0
, 0
1 0,1

31 Income Tax Expense

**Year ended 31 December** 

2019 RMB'000 01 597,669 (264,713) 1 0, 332,956 ,1

01

( 1)

.

, %. / -1 %

1.%

0%. 1 01,0%,
0% (01).

# 31 Income Tax Expense (Continued)

. % . %. 1 01,

### Year ended 31 December

Year ended 31 December				
01 '000				
, 1, 0				
1, ,1				
( 1,0 ) 1, 10 (1,01 ) 110, (10 , 1)				
,1				

32 Earnings Per Share

(,,)

( '000)

Year ended 31 December

01 01

2,897,868 ,11 ,
2,508,618 ,0 , 1

1.16 1.

# 34 Cash Generated From Operations

(n) - PRAPO PARA PARA NA NA	Year ended 31 Decemb	oer
	2019 RMB'000	01 '000
	3,230,573	, 1, 0
, ( ) ( ) ( ) , (	1,947,304 1 107,566 24,977 50,876 9,277	, 0, ,0
( ) ( )	(98,833) - -	( , ) , 1 ( ,0 )
(	(52,851) - (284,421) 432,680 (108,932) 5,932 20,512 3,940 35,748	( 0, ) ( ,0 ) , 0 ( , ) ( , ) ,1 ( , )
	(42,665) (261,858) 345,701	( , ) ( 0, )
	5,365,526	,0 ,

## 34 Cash Generated From Operations (Continued)

### Year ended 31 December

2019 RMB'000	01 <i>'000</i>
50,053 (9,277)	1 ,0 0
40,776	J

() - - - · · · · · · ·

#### As at 31 December

A3 at 01 December			
		0 · '00	•
	, ( ,1	,	)
	(1,	,	_)
	(1,	,	)
_	, ( , ( ,1	;	)
	(1,	,	)
		( ,1 (1, (1, (1,	( ,1 , (1, , , , , , , , , , , , , , , ,

## 34 Cash Generated From Operations (Continued)

() . . . . . . . . . . . (C. 2...) Financial assets at fair value Cash and through Borrow due Borrow due cash profit or within one after Lease Long-term Total year one year equivalents loss liabilities payables '000 '000 '000 1 01 , , , , ( ,1 , ) (1, , ) (1, , ) 1 ( .) ( 11,0 ) ( 11,0 )

## 37 Business Combination (Continued)

 $( ) \quad \mathsf{J}_{\mathsf{K}_{\mathsf{f}}}^{\mathsf{z}} \quad \mathsf{E} \quad \mathsf{K}^{\mathsf{0}} \; \mathsf{A} \; \mathsf{L}^{\mathsf{0}} \; \mathsf{L}^{\mathsf$ 

Fair value '000

,
,
,
1,00

1,00

1,
,000

,

1 01,

## 37 Business Combination(Continued)

2019 RMB'000

66,000

(45,686)

20,314

(77) A, 1777 - 1

(福建三鋒投資有限公司)

## **38 Related Party Transactions**

1 01 01 01 01 (mm) 1 01 01 01 (mm) 1 01 01 (mm) 1 (mm) 1 01 (mm) 1 (mm) 1 01 (mm) 1 (mm) 1

# 38 Related Party Transactions (Continued)

01

(1) -- 19k 21 K K 2 -- K 2 19 7 - 1 K 2 - K 2 :

- ( ) ., .

.,

(<del>77)</del>

### Year ended 31 December

Tear chaca of December		
2019	01	
RMB'000	'000	
3.072	,	
3,072 2,297	1,	
5,369	.0	
	,,,	

### Year ended 31 December

2019 RMB'000	01 <i>'000</i>
152,086 74,889 2,378	1 , ,1
229,353	,

## 38 Related Party Transactions (Continued)

Year ended 31 December

2019
RMB'000
- ( ) ., . 66 0

Year ended 31 December

2019 01

RMB'000 '000

.\* \_

# 38 Related Party Transactions (Continued)

, ,

(\*) .

() B<sub>plot</sub> - > - |<sub>pc</sub> > ×

()

Year ended 31 December		
2019	01	
RMB'000	'000	
28,046	,	
914	1	
719	1	
20.670		
29,679	,	

As at 31 December

2019	01
RMB'000	'000
182,681	,
42,965	,
225,646	0 ,

## 38 Related Party Transactions (Continued)

(7)

., .

( )

#### As at 31 December

710 41 01 2	
2019	01
<i>RMB</i> '000	<i>'000</i>
182,439	1 ,
242	1
	0,00
182,681	

#### As at 31 December

2019	01
RMB'000	'000
42,965	,

#### As at 31 December

2019 RMB'000	01 <i>'000</i>
33,131 25,911	,
59,042	,

## 38 Related Party Transactions (Continued)

() B<sub>nh</sub> = 7 - h = 1 (1 21 - )

- ( ) ., .

ASatori	December
2019 RMB'000	01 <i>'000</i>
21,759	1 , 1

33,131

# As at 31 December

2019	01
RMB'000	<i>'000</i>
33,131	,

As at 31 December

2019 <i>RMB</i> '000	01 <i>'000</i>
25,555 356 	,
25,911	,

As at 31 December

2019 RMB'000	01 <i>'000</i>
169,264 55,725	
224,989	

### 39 Subsidiaries

1 01

Country/Place 6bimbi spaceticiny 0 -1.2-1j0 Tw01de .Bd paidr.028 Tw917j0 Tw01de at capital/.028 Tw 8.004 T.1sid0 Tw

Company name Legal Form

39 Subsidiaries (Continued)

		1		01		(	)
Company name	Legal Form	Country/Pla of incorpor and princip activities, c incorporati	ation le late of	Issued and paid up capital/ registered capital ('000)	Effective interests held by the Group	Direct or Indirect	Principle activities
(上海福耀客車玻璃有限公司)		,	00	00,000	100%		
( 汽車飾件有限公司)		,	01		100%		
( 汽車飾件國際有限公司)		,	01		100%		
( 汽車飾件(德國)有限公司)		,	01	0,000	100%		
( ) ,, (福耀集團上海汽車飾件有限公司)		,	00	00,000	100%		
(福耀集團通遼有限公司) ( ) .(福耀集團(福建)工程玻璃有限公司)	•1	,	1	0,000	100%		
( ) ., . (福耀玻璃 重慶)有限公司)		1	00	,000	100%		
(		,	00	,000	100%		
, , , (廣州福耀玻璃有限公司)		,	00	,000	100%		
.(海南文昌福耀矽砂有限公司)		,	00	0,000	100%		
., .(廣州南沙福耀汽車玻璃有限公司)		,	00	00	100%		
( ) (福耀(長春)巴士玻璃有限公司)		1	00	, 0	100%		
(重慶萬盛浮法玻璃有限公司)			00	00,000	100%		
(鄭州福耀玻璃有限公司)		,	011	00,000	100%		

# 39 Subsidiaries (CONTINUED)

		1		01		(	)
Company name	Legal Form	Country/ of incorp and prine activities incorpor	oration ciple s, date of	Issued and paid up capital/ registered capital ('000)	Effective interests held by the Group	Direct or Indirect	Principle activities
(福州福耀模具科技有限公司)		,	01	00,000	100%		1
(福建三鋒控股集團有限公司)		,	01	100,000	100%		,
.(福建福耀汽車飾件有限公司)		,	01	00,000	100%		
·, ·		j	01	100,000	0%		
(福建三鋒汽車服務有限公司) ( ) (福耀(廈門)精密製造有限公司)		,	00	1 ,000	%		1
(佛山福耀玻璃有限公司)		,	01	10,000	100%		
(漵浦福耀矽砂有限公司)		,	01	1 ,000	1%		
( )		j	01	1 0,000	100%		
(福耀集團(瀋陽)汽車玻璃有限公司)		,	010	110,	100%		
(福耀玻璃俄羅斯有限公司)		,	01	00,000	100%		
(福耀玻璃(蘇州)有限公司)		,		0,000	100%		
(福耀國際控股有限公司)			01				
(成都綠榕汽車玻璃有限公司)		,	01	,000	100%		
(煙臺福耀玻璃有限公司)		,	01	0,000	100%		
(武漢福耀玻璃有限公司)		,	01	0,000	100%		
(柳州福耀玻璃有限公司)		,	01	0,000	100%		
(本溪福耀矽砂有限公司)		,	01	0,000	100%		

# 39 Subsidiaries (Continued)

		1		01		(	)
Company name	Legal Form	Country/li of incorp and princ activities incorpora	oration ciple , date of	Issued and paid up capital/ registered capital ('000)	Effective interests held by the Group %	Direct or Indirect	Principle activities
· (福耀玻璃美國有限公司)		,	01	0,000	100%		
(福耀美國 資產公司)		,		0.	100%		
(福耀玻璃伊利諾伊有限公司)		,	01	1.0	100%		
(福耀美國 資產公司)		,	01	0.	100%		
(		j	01	0	100%		
(   汽車飾件(墨西哥)有限公司		,	010		100%		
		,	01	00,000	100%		
(本溪福耀浮法玻璃有限公司)		, 01		00,000	100%		

## 39 Subsidiaries (Continued)

		ı		U I		(	)
Company name	Legal Form	Country/of incorp and princ activities incorpora	oration ciple s, date of	Issued and paid up capital/ registered capital ('000)			Principle activities
( ) (福耀)通途/精鋁有限責任公司)		, 01		10,000	100%		
.(江蘇福耀汽車飾件有限公司)( )	,	,	01	0,000	100%		
		1	01	1 0,000	100%		
., . (福耀汽車鉛件(福建)有限公司)() ( ) ., . (福耀科技發展(蘇州)有限公司)()		,	01	0,000	100%		& ,

## 40 Events Occurring After The Reporting Period

01

0 0, 0 01 0001 0. 001) 001 00,000,000, ), 00% 00,000,000, . (中國銀行股份有限公司), 1 0 , ), 1 0 0, 100 (100 0 0, 0 01 000 . 0 0 ( ) 1 00 ) 100 (100 ), , (興業銀行股份有限公司), 0 0 () 1 0 0, 10 00011 . 00,000,000, ) 001 100 . (中國銀行股份有限公司), 0 0.

### 40 Events Occurring After The Reporting Period (Continued)

## 41 Balance Sheet And Reserve Movement Of The Company

( )

ASSETS Non-current assets

**Current assets** 

Total assets

As at 31	December	
2019		01
RMB'000		'000
767,145		,
54,777 34,033		,0 1
103,079		
6,770,392	,	,
26,189	,	,1
3,793,548	,	,
8,727		,
11,557,890	,	, 1
301,614		,
14,492,313	1,	
000 004		
860,894		,
661,803		
-		,
6,258,633	,	01 , 1
00 575 057	4	4
22,575,257	1,	· ,
34,133,147	0,	0, 1

# 41 Balance Sheet And Reserve Movement Of The Company (Continued)

( ) B ( ) C ( ) E ( ) E ( )

		As at 31 December			
			2019 RMB'000	01 ′000	
EQUITY	(	( ))	2,508,618 6,202,553 2,688,960 6,241,590	, 0 , 1 , 0 , , 0, ,0 ,	
Total equity			17,641,721	1 ,1 0, 0	
LIABILITIES Non-current liabilities			1,193,000 28,469 105,800 18,346 1,345,615	1,1 ,000 10 , 1 1 , 1	
Current liabilities			11,792,425 56,212 132,240 3,133,662 3,795 27,477	, , 00,0 11 , , , 0	
			15,145,811	11,	
Total liabilities			16,491,426	1 , 0,0	
Total equity and liabilities			34,133,147	0, 0, 1	

## 41 Balance Sheet And Reserve Movement Of The Company (Continued)

01

At 31 December 2019

### 42 Benefits And Interests Of Directors And Supervisors

Pension,
housing fund
allowances,
medical
Salaries, insurance and
wages and other social
Director's fee bonuses insurance
RMB'000 RMB'000 RMB'000

Executive directors				
	1, 0		0	1,
•	,	101		, 10
. ()	,1	1		, 1
Non-executive directors				

	1,	1,
•	0	0
•	0	0

#### Independent nonexecutive directors

1 1 1 1

**Others** 

RMB'000

**Total** 

RMB'000

# Supervisors

# 42 Benefits And Interests Of Directors And Supervisors (Continued)

1 01					
			,		
			,		
	, '000	'000	' <i>000</i>	'000	'000
Executive directors					
		, 1, 1 ,0	1		1,
Non-executive directors					1
	0 0				0
Independent non- executive directors					
· () :	1 0 1 0				1 0 1 0
Supervisors			1		1
· ·	1 0				1 0 1 0
	1.0				

() - 01 , . - 01 .

	For the year ended December 31					
Items	2019	01	01	01	01	
Revenue Gross profit	21,103,878 13,399,311 7,704,567	0, , 11, ,	1 , 1 , 0 10, 1 , , , 10	1 , 1, , , 1 , , 1	1 , , , , 1 , , 0	
	1,481,567 2,194,223	1, , 1 ,0 1, 1	1, , 0 1, 0 , 11	1,1 , 0 1, ,	1,0 0, 1, ,	
/( )	813,130 181,754 7,875	1 , 0 1,00 , 0	0 , 1 1 ,11 - , 0	,	,	
Operating profit  Finance costs – net	20,512 3,384,764 284,421 432,680 148,259	,1 ,0 , 0 ,0 , 0 1 0,1	, 10, 1 , 1 , , ,	, 0,0 10 , 1 , 1 1,1	, 0 , 0 1 , 1 0, 1 1 0,	
Finance costs – net	-5,932		- ,01	-11		
Profit before income tax  Profit for the year	3,230,573 332,956 2,897,617	, 1, 0 ,1 ,10 , 0	, ,1 1, ,1 , 1	, 1 , , 0 ,1 1,	,0 ,0 , 0 , 1	
Profit is attributable to:  - Profit for the year	2,897,868 -251 2,897,617	,11 , -1 , 1 ,10 , 0	,1 , 1 - 0 ,1 , 1	,1 , -1, 11 ,1 1,	,0 , ,11 ,0 ,1	
r rolli for the you	1.16 1.16	1.	1. 1.	1. 1.	1.10 1.10	
				' <i>000</i>		
Items	2019		at December 31		01	
	38,838,517 17,457,199 21,381,318	1 , 00,	1, 1 , 1 , , 1 1 ,01 , 1		, 1, , 11, 0 1 , ,	